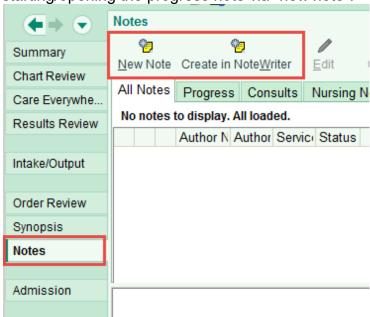
# SIU Inpatient St John's Hospital Epic EHR Education

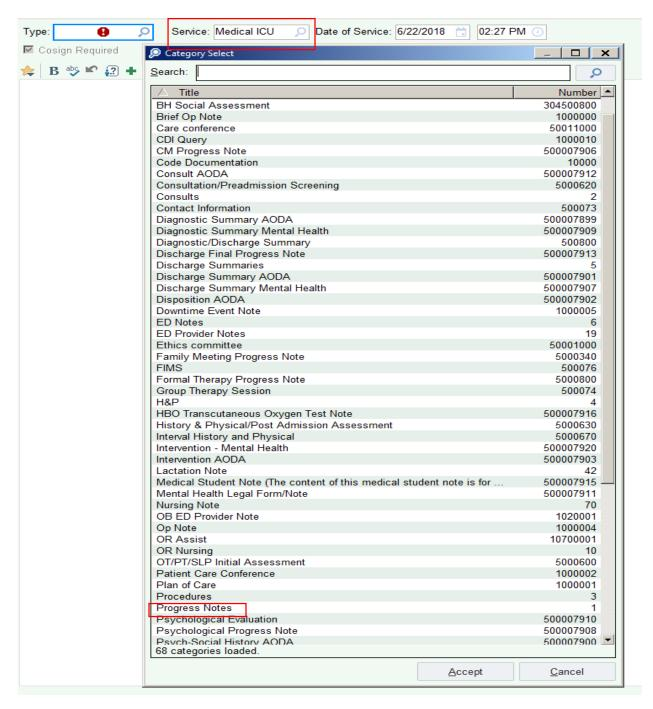
- Medical students will be granted EHR documentation privileges in Epic (St John's Hospital).
- Students may contribute to the E/M Billing document as described below
- Medical students will not document under someone else's username or password.
- Any contribution and participation of a medical student to the performance of a billable service must be performed in the physical presence of a teaching physician or physical presence of a resident in a service meeting the requirements set forth for teaching physician billing.
  - Their documentation can not be used for admission H&Ps or discharge summaries.
  - o Their documentation can not be used for procedural documentation

#### What all Medical Students need to do in live Epic environment:

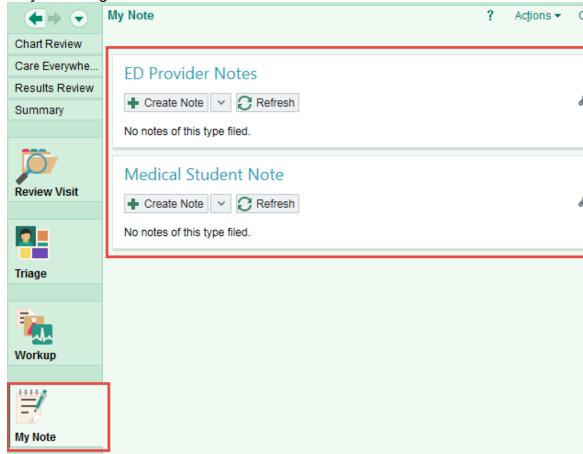
 A medical student may contribute to any section of the daily note by starting/opening the progress note via "new note".



- Once they have selected new note, will have option to choose:
  - 1.) "progress note" from list of options and
  - 2.) "service" which will describe the location of care/focus of their note

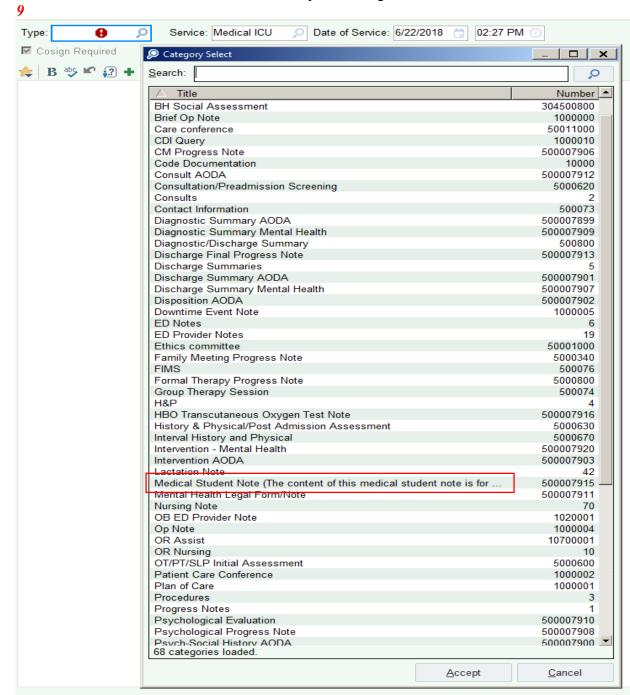


- For the ER will choose:
  - 1.) "ED Provider Notes" from list of options
- Please note, if directed by ED clerkship/faculty, students CAN use the "medical student note" in this field of 2 choices for practice documentation— this document would not be used for billing but still shared with faculty for co-signature

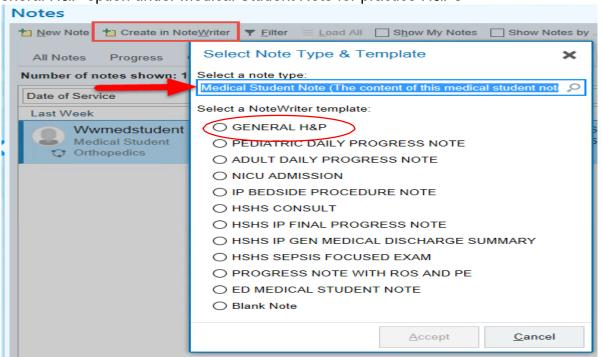


**Practice H&P note writing -** students can use medical student notes and this will not be part of billable service

- In notes activity, choose note writer
- Choose Medical Student Note
- Then choose the H&P type of note
- This will then be shared with faculty for co-signature

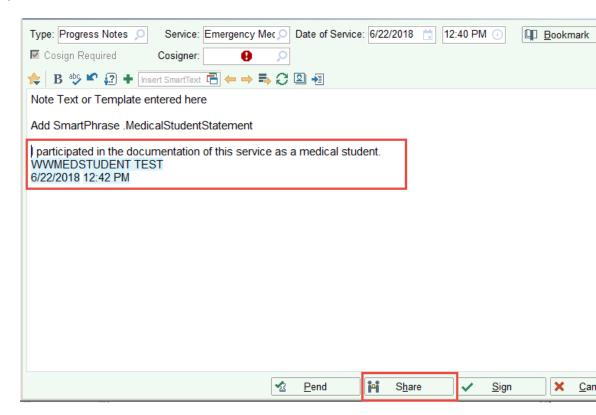


Here is the General H&P option under Medical Student Note for practice H&Ps



Once their portion of the billable note that they have contributed to with a resident and faculty is complete, the **student will add their signature smart phrase** 

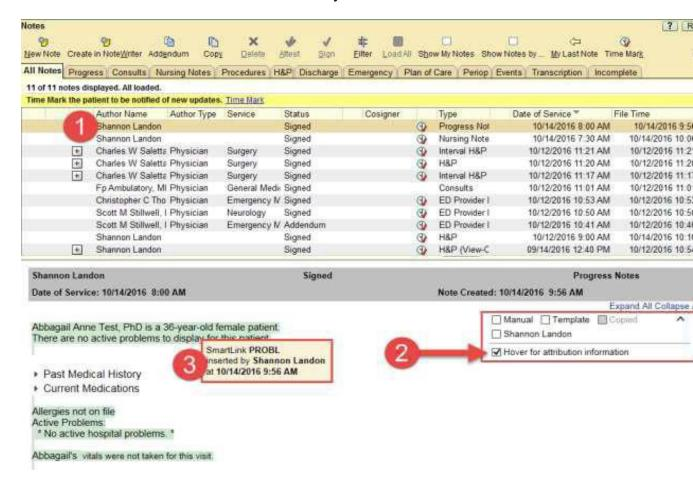
# 1.) . Medical Student Statement



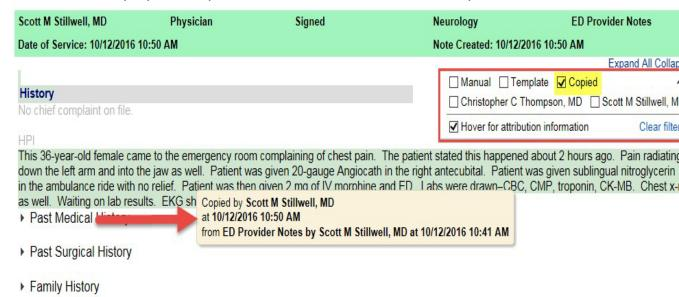
- By adding smartphrase, the name of the medical student involved in the care will be inserted and time stamped.
- They will then "share" the note to allow for a resident and/or attending to contribute to note
- Student will not edit the note after physician signature.

### What teaching physicians need to do with Epic medical student documentation:

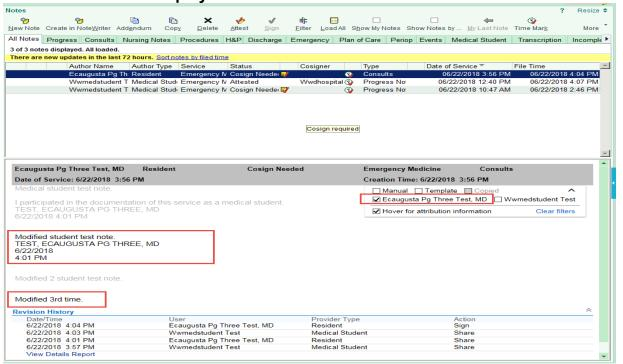
- The faculty must verify in the medical record all student documentation or findings: history, physical exam and/or medical decision making.
- The faculty must personally perform (or re-perform) the physical exam and medical decision making activities of the E/M service being billed.
- In order to review student/resident documentation, in Epic, you can hover over documentation to identify the author and review it
  - 1. Select any note in Chart Review, Notes or Doc Review
  - 2. Click on Hover for attribution information inside the body of the note
  - 3. Hover over the content of the note you want to review



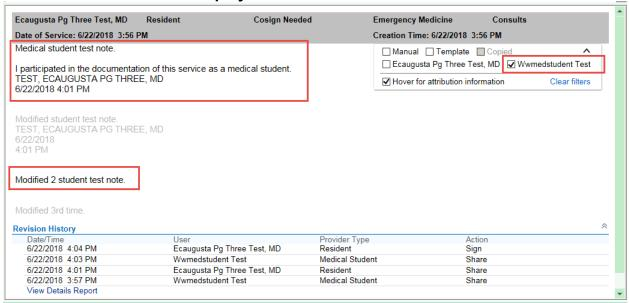
- To review content that was copied and pasted from another source, such as a previous note, click:
  - Copied option and hover over the content you want to review.
  - Will display who copied the content and where it was copied from.



In the Notes activity, the Attending can select Residents name and their documentation will display.

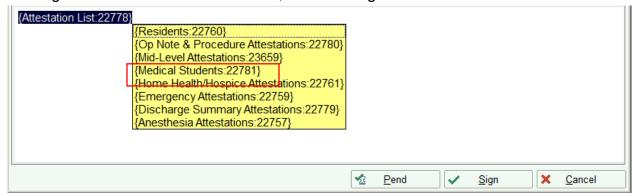


In the Notes activity, the Attending can select Medical Students name and their documentation will display.



#### ATTESTATION:

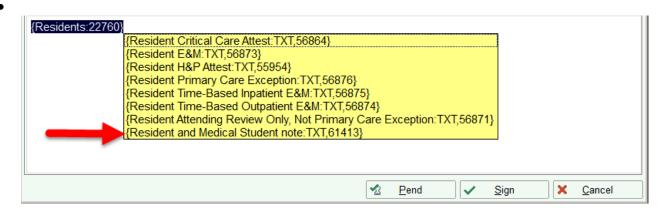
 Once documentation reviewed, the faculty must add the following attestation. If clicking the attestation enclosed in red, the following will be added to note.



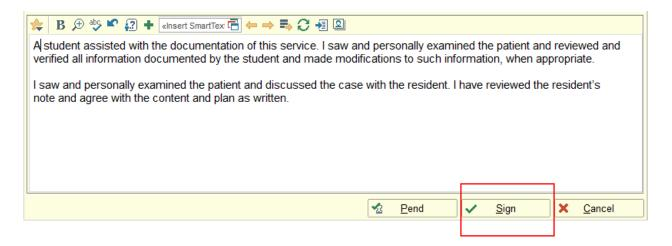
 "A student assisted with the documentation of this service. I saw and personally examined the patient and reviewed and verified all information documented by the student and made modifications to such information, when appropriate".

\_

• If both a medical student and a resident documents in the note, the faculty attests to both the student's documentation AND the resident's participation in the care of the patient as shown below:



This is how the text translation will look for both



The faculty must sign and date their documentation.

# Faculty can give verbal note feedback

 There is no way to "task" feedback electronically between students and faculty in Epic.

General scenarios that satisfy the physical presence requirement:

- Student sees patient alone and obtains history, physical exam, medical decision making. (may be more common on outpatient)
  - Medical student may contribute to documentation
  - Resident and/or faculty MUST see patient, verify history, re-perform
    physical exam and medical decision making, reviews all and places BOTH
    medical student and standard resident attestation to note before signing

- Student and resident see patient together, obtain history, physical exam, medical decision making. (may be more common on inpatient)
  - o History, physical exam and key decision making takes place together
  - o Medical student may contribute to documentation, resident contributes
  - Faculty MUST see patient, verify history, re-perform physical exam and medical decision making, reviews all and places BOTH medical student and standard resident attestation to note before signing
- Student, resident and faculty all go into exam room together at the same time (may be more common on inpatient) History, physical exam and key decision making all takes place together
  - Medical student may contribute to documentation, resident contributes, faculty reviews all and places BOTH medical student and standard resident attestation to note

June 27, 2018